# Product data sheet

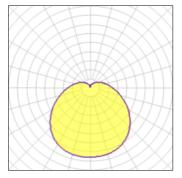
CF5644 PADBURY FRANKLITE



franklite

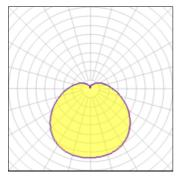
390mm Circular Flush fitting in bronze finish with a ribbed acid glass

#### Light output 1 (integrated)



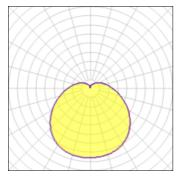
Lamp type	LED	CCT	3000 K
Nominal lamp power	11 W	CRI	80
Total flux	769 lm	LOR	100%
Luminous efficacy	70 lm/W	ULOR	20%
		Total power	11 W

## Light output 2 (integrated)



Lamp type	LED	CCT	3000 K
Nominal lamp power	11 W	CRI	80
Total flux	769 lm	LOR	100%
Luminous efficacy	70 lm/W	ULOR	20%
		Total power	11 W

## Light output 3 (integrated)



Lamp type	LED	CCT	3000 K
Nominal lamp power	11 W	CRI	80
Total flux	769 lm	LOR	100%
Luminous efficacy	70 lm/W	ULOR	20%
		Total power	11 W

#### Mounting mode

Ceiling mounted

# Shape and measurements

Length: 15.35 in Width: 15.35 in Height: 5.89 in

# Adjustability

Fixed

Electric

System power: 33 W

Protection

IP: 20