
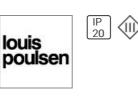
# Product data sheet

BASIC MINI LED 3000K 12W 5742586874

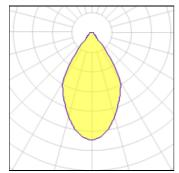
LOUIS POULSEN





Basic Mini Design: Louis Poulsen A/S Concept: The mini downlight has a 100% downward directed light distribution. With its matt reflector diffuses the light softly creating a comfortable vertical illumination. The white ring gives a subtler transition to the ceiling surface. Finish: White, powder coated. Material: Rings: Punched steel. Mounting: Ceiling thickness: 5-32mm. Ceiling cut-out: Ø 105mm. Looping: Not approved. Driver hardwired to housing. For more information please look at www.louispoulsen.com. Weight: Max. 0.5kg. Class: Ingress protection IP20. Electric shock protection III low voltage. Info notes: Supplied with light source. For LED replacement kits please do contact Louis Poulsen. The innovation of the LED technology is constant. The specifications mentioned are based on present technology. Please find updated info on products on our website www.louispoulsen.com

## Light output 1 (integrated)



Lamp type Nominal lamp power Total flux Luminous efficacy

LED	
15 W	
792 lm	
53 lm/W	

CCT	3000 K
CRI	90
LOR	99%
Total power	15 W

## Mounting mode

Ceiling recessed

#### Shape and measurements

Height: 3.50 in Diameter: 4.88 in

Adjustability

Fixed

## Electric

System power: 15 W Appliance Class: III

## Protection

IP: 20