Product data sheet

SHARP RECESSED TRIM 16X 48W 927 VERY WIDE FLOOD WHITE EXT.DRV + SCREEN 4X BLACK AF24901+AF95204

ARTEMIDE

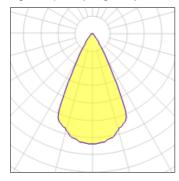






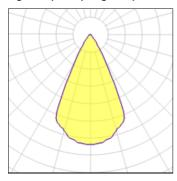
SHARP RECESSED TRIM 16X 48W 927 VERY WIDE FLOOD WHITE EXT.DRV + SCREEN 4X BLACK

Light output 1 (integrated)



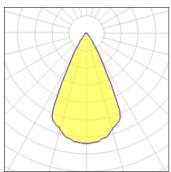
Lamp type	LED	CCT	2700 K
Nominal lamp power	2.75 W	CRI	90
Total flux	178 lm	LOR	100%
Luminous efficacy	65 lm/W	Total power	2.75 W

Light output 2 (integrated)



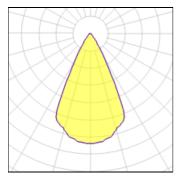
Lamp type	LED	CCT	2700 K
Nominal lamp power	2.75 W	CRI	90
Total flux	178 lm	LOR	100%
Luminous efficacy	65 lm/W	Total power	2.75 W

Light output 3 (integrated)



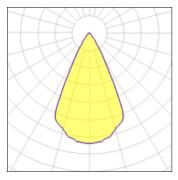
Lamp type	LED	CCT	2700 K
Nominal lamp power	2.75 W	CRI	90
Total flux	178 lm	LOR	100%
Luminous efficacy	65 lm/W	Total power	2.75 W

Light output 4 (integrated)



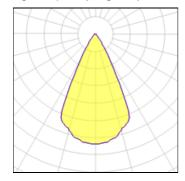
Lamp type	LED	CCT	2700 K
Nominal lamp power	2.75 W	CRI	90
Total flux	178 lm	LOR	100%
Luminous efficacy	65 lm/W	Total po	ower 2.75 W

Light output 5 (integrated)



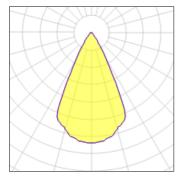
Lamp type	LED	CCT	2700 K
Nominal lamp power	2.75 W	CRI	90
Total flux	178 lm	LOR	100%
Luminous efficacy	65 lm/W	Total power	2.75 W

Light output 6 (integrated)



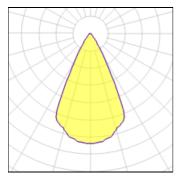
Lamp type	LED	CCT	2700 K
Nominal lamp power	2.75 W	CRI	90
Total flux	178 lm	LOR	100%
Luminous efficacy	65 lm/W	Total power	2.75 W

Light output 7 (integrated)



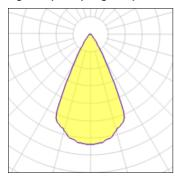
Lamp type	LED	CCT	2700 K
Nominal lamp power	2.75 W	CRI	90
Total flux	178 lm	LOR	100%
Luminous efficacy	65 lm/W	Total power	2.75 W

Light output 8 (integrated)



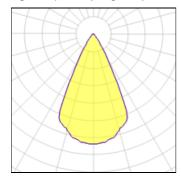
2700 K Lamp type LED CCT Nominal lamp power 2.75 W CRI 90 Total flux 178 lm LOR 100% Luminous efficacy 65 lm/W Total power 2.75 W

Light output 9 (integrated)



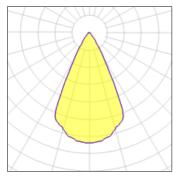
CCT 2700 K Lamp type LED Nominal lamp power 2.75 W CRI 90 Total flux 178 lm LOR 100% Luminous efficacy 65 lm/W Total power 2.75 W

Light output 10 (integrated)




LED CCT 2700 K Lamp type Nominal lamp power 2.75 W CRI 90 Total flux 178 lm LOR 100% 65 lm/W 2.75 W Luminous efficacy Total power

Light output 11 (integrated)



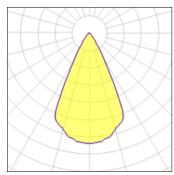
CCT 2700 K Lamp type LED Nominal lamp power 2.75 W CRI 90 Total flux 178 lm LOR 100% Luminous efficacy 65 lm/W Total power 2.75 W

Light output 12 (integrated)



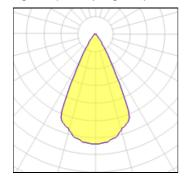
Lamp type	LED	CCT	2700 K
Nominal lamp power	2.75 W	CRI	90
Total flux	178 lm	LOR	100%
Luminous efficacy	65 lm/W	Total powe	er 2.75 W

Light output 13 (integrated)



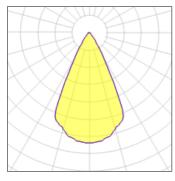
Lamp type	LED	CCT	2700 K
Nominal lamp power	2.75 W	CRI	90
Total flux	178 lm	LOR	100%
Luminous efficacy	65 lm/W	Total power	2.75 W

Light output 14 (integrated)



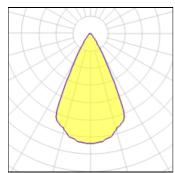
Lamp type	LED	CCT	2700 K
Nominal lamp power	2.75 W	CRI	90
Total flux	178 lm	LOR	100%
Luminous efficacy	65 lm/W	Total power	2.75 W

Light output 15 (integrated)



Lamp type	LED	CCT	2700 K
Nominal lamp power	2.75 W	CRI	90
Total flux	178 lm	LOR	100%
Luminous efficacy	65 lm/W	Total power	2.75 W

Light output 16 (integrated)



Lamp type	LED	CCT	2700 K
Nominal lamp power	2.75 W	CRI	90
Total flux	178 lm	LOR	100%
Luminous efficacy	65 lm/W	Total powe	r 2.75 W

Mounting mode

Ceiling recessed

Shape and measurements

Length: 2.17 in Width: 23.94 in Height: 1.72 in

Adjustability

Fixed

Electric

System power: 44 W

Protection

IP: 20