
# Product data sheet

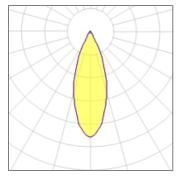
SHARP RECESSED TRIM 12X 36W 927 WIDE FLOOD WHITE EXT.DRV + SCREEN 4X BLACK AF19801+AF95204

ARTEMIDE



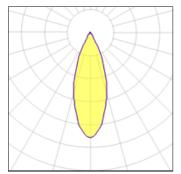
SHARP RECESSED TRIM 12X 36W 927 WIDE FLOOD WHITE EXT.DRV + SCREEN 4X BLACK

### Light output 1 (integrated)



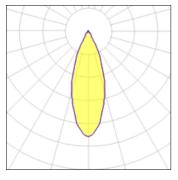
Lamp type	LED	CCT	2700 K
Nominal lamp power	2.75 W	CRI	90
Total flux	174 lm	LOR	100%
Luminous efficacy	63 lm/W	Total power	2.75 W

## Light output 2 (integrated)



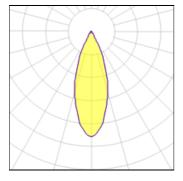
Lamp type	LED	CCT	2700 K
Nominal lamp power	2.75 W	CRI	90
Total flux	174 lm	LOR	100%
Luminous efficacy	63 lm/W	Total power	2.75 W

# Light output 3 (integrated)



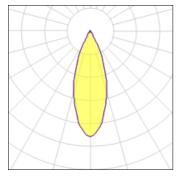
Lamp type	LED	CCT	2700 K
Nominal lamp power	2.75 W	CRI	90
Total flux	174 lm	LOR	100%
Luminous efficacy	63 lm/W	Total power	2.75 W

# Light output 4 (integrated)



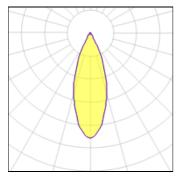
Lamp type	LED	CCT	2700 K
Nominal lamp power	2.75 W	CRI	90
Total flux	174 lm	LOR	100%
Luminous efficacy	63 lm/W	Total power	2.75 W

# Light output 5 (integrated)



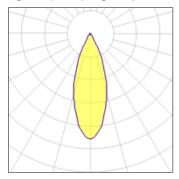
Lamp type	LED	CCT	2700 K
Nominal lamp power	2.75 W	CRI	90
Total flux	174 lm	LOR	100%
Luminous efficacy	63 lm/W	Total power	2.75 W

# Light output 6 (integrated)




Lamp type	LED	CCT	2700 K
Nominal lamp power	2.75 W	CRI	90
Total flux	174 lm	LOR	100%
Luminous efficacy	63 lm/W	Total power	2.75 W

# Light output 7 (integrated)




Lamp type	LED	CCT	2700 K
Nominal lamp power	2.75 W	CRI	90
Total flux	174 lm	LOR	100%
Luminous efficacy	63 lm/W	Total power	2.75 W

# Light output 8 (integrated)



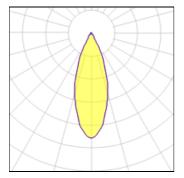
Lamp type	LED	CCT	2700 K
Nominal lamp power	2.75 W	CRI	90
Total flux	174 lm	LOR	100%
Luminous efficacy	63 lm/W	Total power	2.75 W

# Light output 9 (integrated)



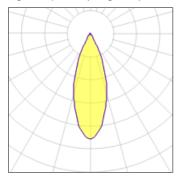
Lamp type	LED	CCT	2700 K
Nominal lamp power	2.75 W	CRI	90
Total flux	174 lm	LOR	100%
Luminous efficacy	63 lm/W	Total power	2.75 W

# Light output 10 (integrated)



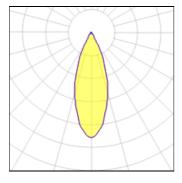
Lamp type	LED	CCT	2700 K
Nominal lamp power	2.75 W	CRI	90
Total flux	174 lm	LOR	100%
Luminous efficacy	63 lm/W	Total power	2.75 W

# Light output 11 (integrated)



Lamp type	LED	CCT	2700 K
Nominal lamp power	2.75 W	CRI	90
Total flux	174 lm	LOR	100%
Luminous efficacy	63 lm/W	Total power	2.75 W

# Light output 12 (integrated)



Lamp type	LED	CCT	2700 K
Nominal lamp power	2.75 W	CRI	90
Total flux	174 lm	LOR	100%
Luminous efficacy	63 lm/W	Total power	2.75 W

Ceiling recessed

### Shape and measurements

Length: 2.17 in Width: 18.11 in Height: 1.72 in

### Adjustability

Fixed

# Electric System power: 33 W

Protection

IP: 20