## Product data sheet

NOMAD 111 2X LED 2700K SPOT GE 1202300X

MODULAR

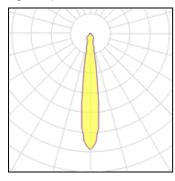




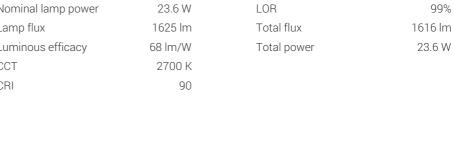


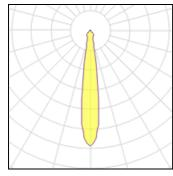
Timeless passe-partout Nomad is a classic. This refined, industrial fitting with its visible wiring is perfect for highlighting your favourite elements in your interior. The family comprises a wide range of lighting solutions. For example, the flexible arm allows Nomad to travel a certain distance.

## Light output 1

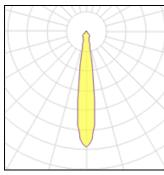


1 x LED	
Nominal lamp power	23.6 W
Lamp flux	1625 lm
Luminous efficacy	68 lm/W
CCT	2700 K
CRI	90





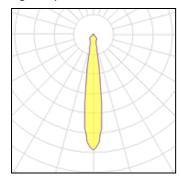
1 x LED			
Nominal lamp power	11 W	LOR	
Lamp flux	920 lm	Total flux	
Luminous efficacy	83 lm/W	Total power	
CCT	2700 K		
CRI	90		



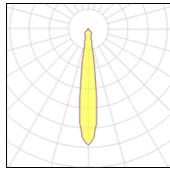
1 x LED			
Nominal lamp power	16.25 W	LOR	99%
Lamp flux	1256 lm	Total flux	1249 lm
Luminous efficacy	77 lm/W	Total power	16.25 W
CCT	2700 K		
CRI	90		

99% 915 lm 11 W

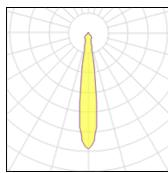
## Light output 2



1 x LED			
Nominal lamp power	23.6 W	LOR	99%
Lamp flux	1625 lm	Total flux	1616 lm
Luminous efficacy	68 lm/W	Total power	23.6 W
CCT	2700 K		
CRI	90		



1 x LED			
Nominal lamp power	11 W	LOR	99%
Lamp flux	920 lm	Total flux	915 lm
Luminous efficacy	83 lm/W	Total power	11 W
CCT	2700 K		
CRI	90		



1 x LED			
Nominal lamp power	16.25 W	LOR	99%
Lamp flux	1256 lm	Total flux	1249 lm
Luminous efficacy	77 lm/W	Total power	16.25 W
CCT	2700 K		
CRI	90		

Mounting mode

Ceiling mounted

Shape and measurements

Length: 12.64 in Width: 6.69 in Height: 7.32 in Weight: 1.64 kg

Adjustability

Tiltable

Electric

System power: 22-47.2 W

Protection

IP: 20