
Product data sheet

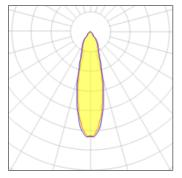
A.24 PLAF CURVA 90 R561 SHRP FL2700K BBRZ AQ61820

ARTEMIDE



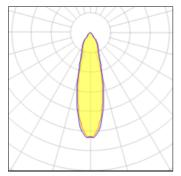
A.24 PLAF CURVA 90 R561 SHRP FL2700K BBRZ

Light output 1 (integrated)



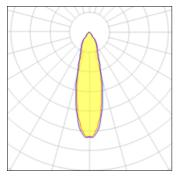
Lamp type	LED	CCT	2700 K
Nominal lamp power	3 W	CRI	90
Total flux	191 lm	LOR	100%
Luminous efficacy	64 lm/W	Total power	3 W

Light output 2 (integrated)



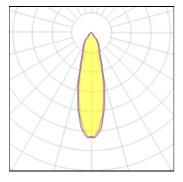
Lamp type	LED	CCT	2700 K
Nominal lamp power	3 W	CRI	90
Total flux	191 lm	LOR	100%
Luminous efficacy	64 lm/W	Total power	3 W

Light output 3 (integrated)



Lamp type	LED	CCT	2700 K
Nominal lamp power	3 W	CRI	90
Total flux	191 lm	LOR	100%
Luminous efficacy	64 lm/W	Total power	3 W

Light output 4 (integrated)



Lamp type	LED	CCT	2700 K
Nominal lamp power	3 W	CRI	90
Total flux	191 lm	LOR	100%
Luminous efficacy	64 lm/W	Total power	3 W

Ceiling mounted

Shape and measurements

Length: 31.99 in Width: 31.99 in Height: 2.13 in

Adjustability

Fixed

Electric

System power: 12 W

Protection

IP: 20