Product data sheet

A.24 SOSP CURVA 60 R561 SHRP FL2700K BSV AQ70815

ARTEMIDE

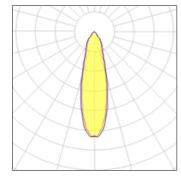






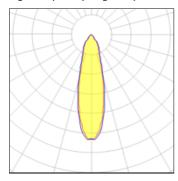
A.24 SOSP CURVA 60 R561 SHRP FL2700K BSV

Light output 1 (integrated)



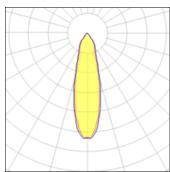
LED CCT 2700 K Lamp type Nominal lamp power 3 W CRI 90 Total flux LOR 100% 191 lm Luminous efficacy 64 lm/W 3 W Total power

Light output 2 (integrated)



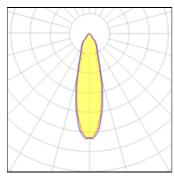
LED CCT 2700 K Lamp type Nominal lamp power CRI 3 W 90 Total flux LOR 100% 191 lm Luminous efficacy 64 lm/W Total power 3 W

Light output 3 (integrated)



Lamp type CCT 2700 K LED Nominal lamp power 3 W CRI 90 Total flux 191 lm LOR 100% Luminous efficacy 64 lm/W Total power 3 W

Light output 4 (integrated)



Lamp type	LED	CCT	2700 K
Nominal lamp power	3 W	CRI	90
Total flux	191 lm	LOR	100%
Luminous efficacy	64 lm/W	Total po	ower 3 W

Mounting mode

Pendant

Shape and measurements

Length: 11.84 in Width: 19.59 in Height: 2.13 in

Adjustability

Fixed

Electric

System power: 12 W

Protection

IP: 20