# Product data sheet

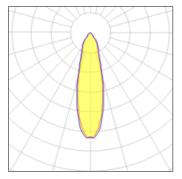
A.24 PLAF CURVA 60 R561 SHRP FL2700K BCOP AQ60818

ARTEMIDE



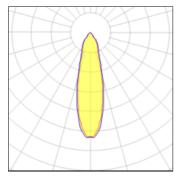
A.24 PLAF CURVA 60 R561 SHRP FL2700K BCOP

### Light output 1 (integrated)



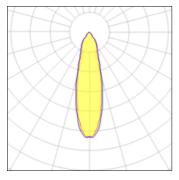
Lamp type	LED	CCT	2700 K
Nominal lamp power	3 W	CRI	90
Total flux	191 lm	LOR	100%
Luminous efficacy	64 lm/W	Total power	3 W

# Light output 2 (integrated)



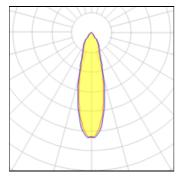
Lamp type	LED	CCT	2700 K
Nominal lamp power	3 W	CRI	90
Total flux	191 lm	LOR	100%
Luminous efficacy	64 lm/W	Total power	3 W

# Light output 3 (integrated)



Lamp type	LED	CCT	2700 K
Nominal lamp power	3 W	CRI	90
Total flux	191 lm	LOR	100%
Luminous efficacy	64 lm/W	Total power	3 W

# Light output 4 (integrated)



Lamp type	LED	CCT	2700 K
Nominal lamp power	3 W	CRI	90
Total flux	191 lm	LOR	100%
Luminous efficacy	64 lm/W	Total power	3 W

Ceiling mounted

### Shape and measurements

Length: 11.84 in Width: 19.59 in Height: 2.13 in

### Adjustability

Fixed

# Electric

System power: 12 W

# Protection

IP: 20