## Product data sheet

LIGHT SNIPER SOUARE

03.4656/HI PAR 51/35W/GX10/10°25°40°



High performance luminaires for embedded installation for halogen lamps with dichroic reflector, metal halide reflector or LED lamps. They offer a high comfort due to the back visual position of light source. Body of the luminaire made of two bodies of injected aluminium. Square front ring made of steel sheet 1mm thick with white matt finish. It incorporates shielded cones made in zamak injection in three sets: black, matt gold and chrome. Fixed, tilt and wall-washers versions. Spreading lens made in opal tempered glass in halogen fixed and tilt versions. In wall-washer versions a distribution lens made of borosilicate is incorporated.

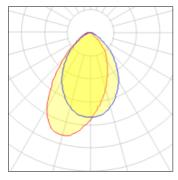
35 W

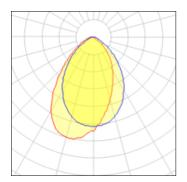
Socket

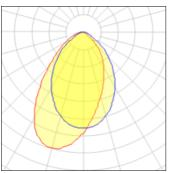
IP 23

1 x Metal halide lamp Nominal lamp power

Light output 1







## 2100 lm LOR Lamp flux Luminous efficacy 29 lm/W Total flux 1001 lm CCT 3000 K Total power CRI 84 1 x Metal halide lamp Nominal lamp power 35 W Socket Lamp flux 2100 lm LOR Luminous efficacy 26 lm/W Total flux CCT 3000 K Total power CRI 84 1 x Metal halide lamp Nominal lamp power 35 W Socket Lamp flux 2100 lm LOR 28 lm/W Luminous efficacy Total flux CCT 3000 K Total power CRI 84

Mounting mode

Ceiling recessed

Electric System power: 35 W Gx10

48%

35 W

Gx10

43%

902 lm

35 W

Gx10

47%

989 lm

35 W

## Shape and measurements

Length: 3.94 in Width: 3.94 in Height: 5.91 in

## Adjustability

Fixed

Protection

IP: 23