Product data sheet

SMART LOTIS 160 IP55 LED GE 2700K SPOT WHITE STRUC 13014009

MODULAR

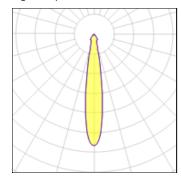






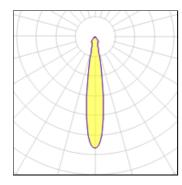
Timeless Light Smart lotis is the best known fixture within the Smart family. The deeply recessed cone which holds the light source inspired the designers to create a very versatile spot to be combined with multiple accessories. This family's styling is based on our most popular designs. Concretely this means that the luminaires consist of a module (LED or halogen) which can be combined with one of three trims to suit your needs. The new spotlights can be combined with Smart mask, Smart surface box or Smart surface tubed to form the perfect solution for any interior. Choose a white, black or gold finishing. Also available in different sizes, fix and adjustable, IP version, ...

Light output 1



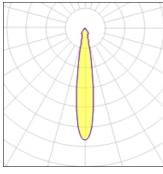
1 x LED	
Nominal lamp power	36.3 W
Lamp flux	3949 lm
Luminous efficacy	98 lm/W
CCT	2700 K
CRI	90

LOR	90%
Total flux	3572 lm
Total power	36.3 W

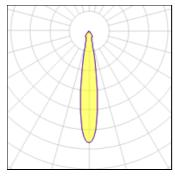


I X LED	
Nominal lamp power	49.7 W
Lamp flux	5107 lm
Luminous efficacy	93 lm/W
CCT	2700 K
CRI	90

L	OR	90%
Т	otal flux	4620 lm
Т	otal power	49.7 W



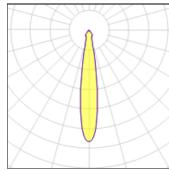
1 x LED			
Nominal lamp power	16 W	LOR	90%
Lamp flux	2020 lm	Total flux	1827 lm
Luminous efficacy	114 lm/W	Total power	16 W
CCT	2700 K		
CRI	90		



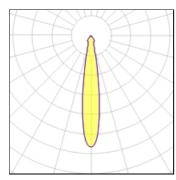
CRI

1 x LED			
Nominal lamp power	23.5 W	LOR	90%
Lamp flux	2751 lm	Total flux	2489 lm
Luminous efficacy	106 lm/W	Total power	23.5 W
CCT	2700 K		

90



1 x LED			
Nominal lamp power	30.8 W	LOR	90%
Lamp flux	3415 lm	Total flux	3089 lm
Luminous efficacy	100 lm/W	Total power	30.8 W
CCT	2700 K		
CRI	90		



1 x LED			
Nominal lamp power	42 W	LOR	90%
Lamp flux	4436 lm	Total flux	4013 lm
Luminous efficacy	96 lm/W	Total power	42 W
CCT	2700 K		
CRI	90		

Mounting mode

Ceiling recessed

Shape and measurements

Length: 6.30 in Width: 6.30 in Height: 4.76 in Weight: 0.98 kg

Adjustability

Fixed

Electric

System power: 16-49.7 W Appliance Class: II

Protection

IP: 55