Product data sheet

CF5642 PADBURY

FRANKLITE

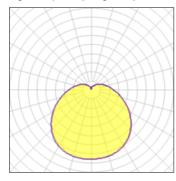






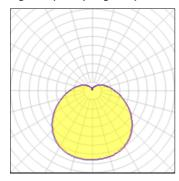
390mm Circular Flush fitting in satin nickel finish with a ribbed acid glass.

Light output 1 (integrated)



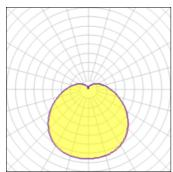
Lamp type	LED	CCT	3000 K
Nominal lamp power	11 W	CRI	80
Total flux	769 lm	LOR	100%
Luminous efficacy	70 lm/W	ULOR	20%
		Total nower	11 W

Light output 2 (integrated)



Lamp type	LED	CCT	3000 K
Nominal lamp power	11 W	CRI	80
Total flux	769 lm	LOR	100%
Luminous efficacy	70 lm/W	ULOR	20%
		Total power	11 W

Light output 3 (integrated)



Lamp type	LED	CCT	3000 K
Nominal lamp power	11 W	CRI	80
Total flux	769 lm	LOR	100%
Luminous efficacy	70 lm/W	ULOR	20%
		Total power	11 W

Mounting mode

Ceiling mounted

Shape and measurements

Length: 15.35 in Width: 15.35 in Height: 5.89 in

Adjustability

Fixed

Electric

System power: 33 W

Protection

IP: 20