
# Product data sheet

MINI TUBE - WALL UP/DOWNLIGHT 5001-6-4-901-XX

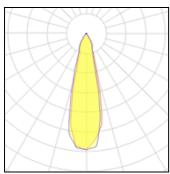
UNILAMP



■ Unilamp

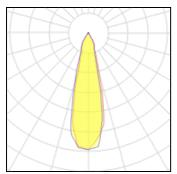
TUBE a family of cylindrical shaped wall light, ceiling light and Area light. It is available in 3 different sizes. They are protected from the ingress of dust and water and are used in both outdoor and indoor environments. Operating with high lumen output LED in 3 color temperature 2700K, 3000K and 4000K. TUBE can solve many lighting tasks in modern architectural surrounds and are widely used in illuminating columns and facades. The body components are made from extruded and LM6 die-cast aluminium which make them highly corrosion resistant to any extreme environment. The bollard and pole light version gives a great level of downward light in respect to the lighting pollution issue. Spec • Designed, Manufactured and Tested according to IEC 60598-1, IEC 60598-2-1, IEC 60598-2-2 and VDE regulations. • LM6 Die Cast Aluminium and Extruded Aluminium body. • Stainless steel screws. • Nano Ceramic surface conversion. • Double layer coating. • Safety glass cover. • Post-cured silicone gasket. • High quality LED module and driver. • High efficiency reflector. • Weather proof grommet. • GFR PA6.6 terminal block. • Installation work has to be carried on according to the enclosed installation manual.

#### Light output 1



1 x LED			
Nominal lamp power	12 W	LOR	
Lamp flux	1850 lm	Total flux	
Luminous efficacy	154 lm/W	Total power	
CCT	3000 K		
CRI	80		

#### Light output 2



#### 1 x LED

Nominal lamp power	12 W	LOR	86%
Lamp flux	1850 lm	Total flux	1589 lm
Luminous efficacy	154 lm/W	Total power	14 W
CCT	3000 K		
CRI	80		

#### Mounting mode

Wall mounted

### Electric

System power: 28 W Appliance Class: I 86% 1589 lm 14 W

## Shape and measurements

Length: 4.13 in Width: 6.87 in Height: 8.54 in

# Adjustability

Fixed

Protection

IP: 65 IK: 07