Product data sheet

PURE 3 DOWNLIGHT 09.1804/HIT-CRI/35W/70W/150W/35°

FLOS

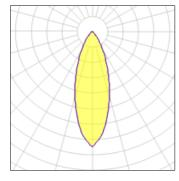




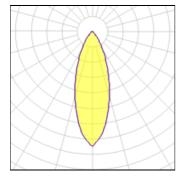


Recessed luminaire for indoor application. For very low voltage halogen lamps or standard and discharge lamps. Self-extinguishing ceramic or engineering plastic lamp holders, with single-pole, transparent electric wires with double Teflon insulation.

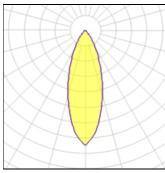
Light output 1



| 1 x Metal halide lamp | | | |
|-----------------------|---------|-------------|--|
| Nominal lamp power | 35 W | Socket | |
| Lamp flux | 3400 lm | LOR | |
| Luminous efficacy | 68 lm/W | Total flux | |
| CCT | 3000 K | Total power | |
| CRI | 84 | | |



| I x Metal halide lamp | | | |
|-----------------------|---------|-------------|---------|
| Nominal lamp power | 70 W | Socket | G12 |
| Lamp flux | 6600 lm | LOR | 70% |
| Luminous efficacy | 66 lm/W | Total flux | 4620 lm |
| CCT | 3000 K | Total power | 70 W |
| CRI | 83 | | |



| 1 x Metal halide lamp | | | |
|-----------------------|----------|-------------|---------|
| Nominal lamp power | 150 W | Socket | G12 |
| Lamp flux | 14000 lm | LOR | 70% |
| Luminous efficacy | 65 lm/W | Total flux | 9799 lm |
| CCT | 3000 K | Total power | 150 W |
| CRI | 89 | | |

Mounting mode

Ceiling recessed

Electric

System power: 35-150 W Appliance Class: I G12 70% 2380 lm 35 W

Shape and measurements

Length: 5.91 in Width: 5.91 in Height: 5.51 in

Adjustability

Rotatable, Tiltable

Protection

IP: 20